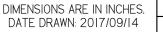


## NOTES:

- I. IT IS THE RESPONSIBILITY OF THE INSTALLING CONTRACTOR TO ENSURE THAT THE FINAL EQUIPMENT INSTALLATION MEETS ALL APPLICABLE CODE REQUIREMENTS.
- 2. ILLUSTRATION SHOWN IS FOR GENERAL REPRESENTATION ONLY. ACTUAL PRODUCT WILL VARY DEPENDENT UPON APPLICATION.
- 3. OVERALL DIMENSIONS: 133.1 L X 45.6 W X 84.5 H.
- 4. RECEIVER SIZES SHOWN ARE BASED UPON 80% CAPACITY.



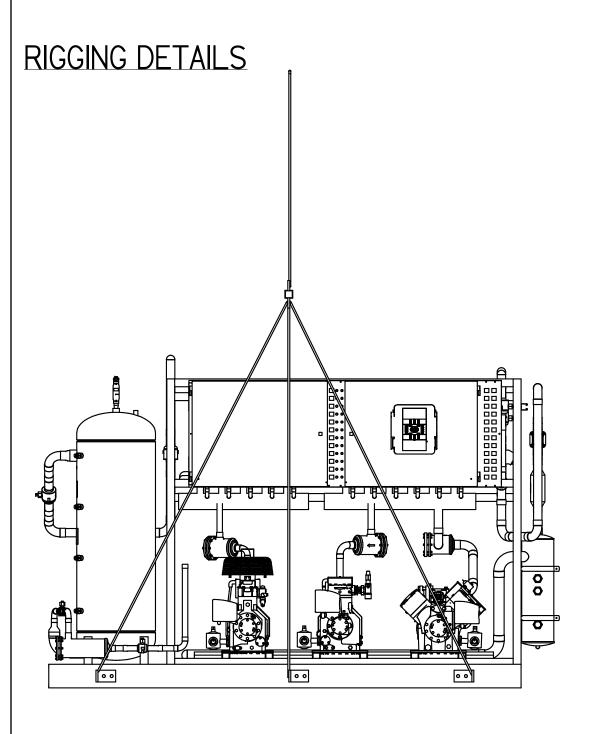
THIRD ANGLE PROJECTION

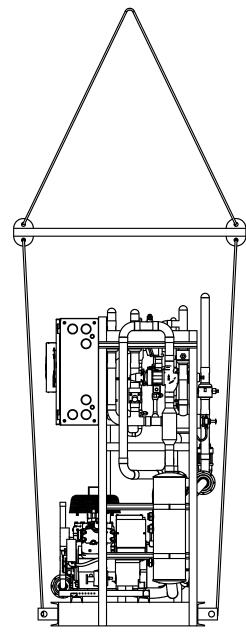
3CRV-PARALLEL RACK INDOOR

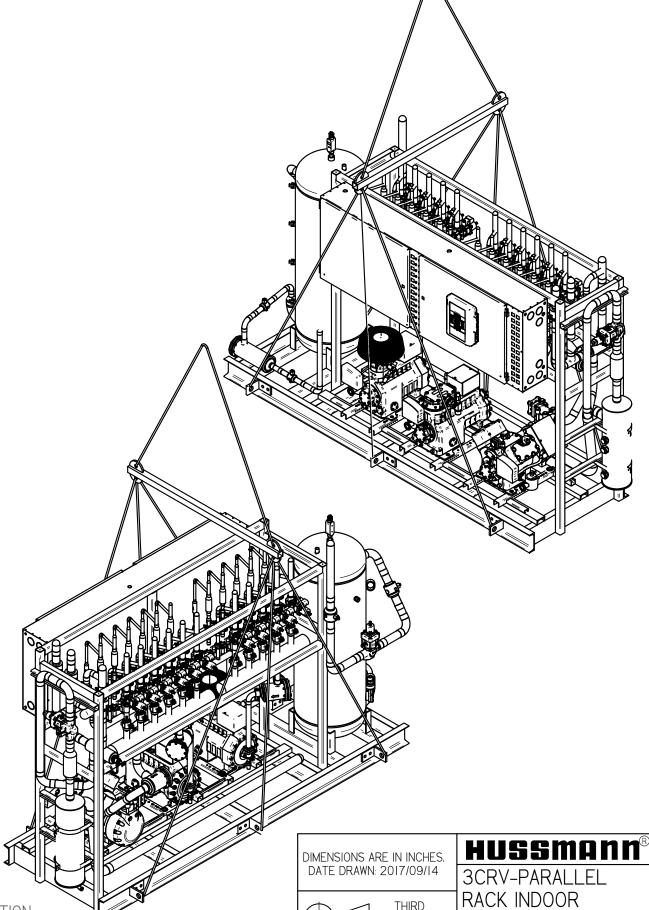
PD-00000044

INFORMATION SUBJECT TO CHANGE

SHEET 2 OF 3







## NOTES FOR RIGGING:

THE RIGGING ILLUSTRATION SHOWN IS FOR GENERAL REPRESENTATION ONLY. ACTUAL RIGGING MAY VARY PER APPLICATION.

## NOTES:

- I. IT IS THE RESPONSIBILITY OF THE INSTALLING CONTRACTOR TO ENSURE THAT THE FINAL EQUIPMENT INSTALLATION MEETS ALL APPLICABLE CODE REQUIREMENTS.
- 2. ILLUSTRATION SHOWN IS FOR GENERAL REPRESENTATION ONLY. ACTUAL PRODUCT WILL VARY DEPENDENT UPON APPLICATION.
- 3. OVERALL DIMENSIONS: 133.1 L X 45.6 W X 84.5 H. 4. RECEIVER SIZES SHOWN ARE BASED UPON 80% CAPACITY.

SHEET 3 OF 3

THIRD
- ANGLE
PROJECTION

PD-00000044

INFORMATION SUBJECT TO CHANGE